

Entrance Screening

Turning Recommendations Into Action

Emily Whitcomb

NSC.org/SAFER SAFER@nsc.org



Thank You to Our SAFER Sponsors

NSC is grateful to the following lead sponsors for their generous support of the SAFER effort:









U. S. Steel

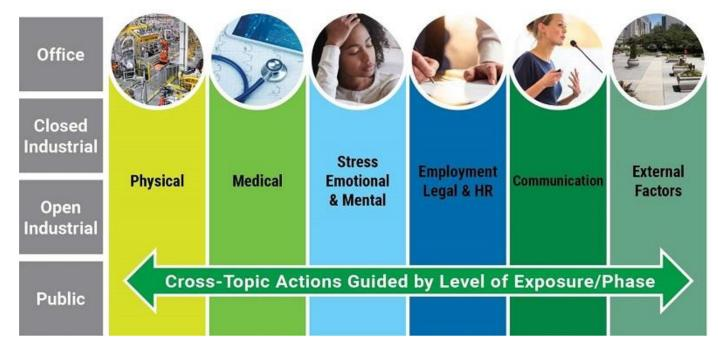


Agenda

- Return-to-Work Guidance: Framework and Playbooks
- SAFER Quick Hits for guidance on Entrance Screening
- Case study: Jason Wernex, Ameren
- SAFER resources




Return-to-Work Guidance: Framework and Playbooks



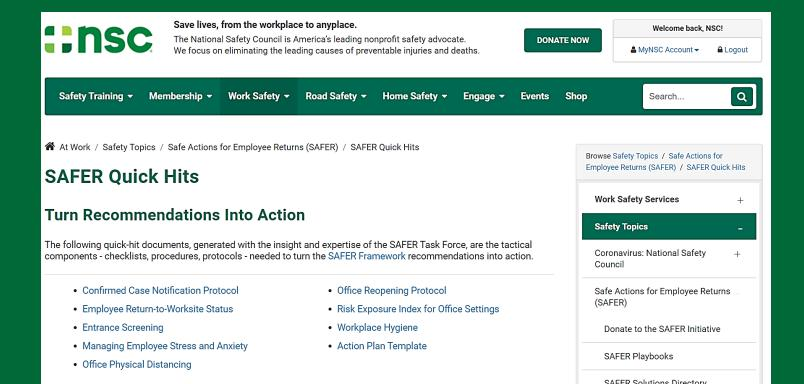


Return-to-Work Guidance: Framework and Playbooks





SAFER Quick Hits



SAFER Quick Hit: Action Plan Template



Entrance Screening

The following provides recommended guidance relative to the screening of all workers before entry into the workplace during the period in which COVID-19 protocols are in place.



Entrance Screening

The following provides recommended guidance relative to the screening of all workers before entry into the workplace during the period in which COVID-19 protocols are in place.

Screening Preparation

Identify the screeners

In order of highest preference, screeners should be (1) medical professionals, (2) emergency response team members, (3) designated site leaders or 4) properly trained personnel.

Ensure the screeners are properly trained

Ensure you have the proper supplies

Temporal thermometers, infrared thermometers or thermal cameras

Alcohol swabs or other means of disinfecting equipment

Hypoallergenic gloves (nitrile)

Disposable gowns

Surgical masks for screeners and those who fail screenings

Antibacterial soap and hand sanitizer

Supplies to disinfect working surfaces

Be prepared to track failed screenings

Have a process in place to record the individual's name, date, and time of failed screening

Protocol for Screeners

Use plexiglass barrier, maintain 6 feet of distance and use PPE

Disinfect screening area before changing screeners

Wash hands hourly and after touching objects

Handle bags of disposed supplies only while wearing PPE

Empty bags of disposed supplies after every shift



SAFER

Safe Actions For Employee Returns

At-Home Screening Questions

While still at home and before arriving on site, workers should complete a self-assessment by answering the following questions:

Do you have any of the following symptoms, or have had them within the past 14 days?

Fever (100.4° F or higher) Cough, not from seasonal allergies

Shortness of breath/Breathing difficulties

Sore throat, not from seasonal allergies Muscle and body aches, not from normal daily activities

Diarrhea, not food-related

Loss of taste or smell

Pain or feeling of pressure on your chest

Body chills

Headache

- If you answered "no" to any of the above, have you taken fever-reducing medication within the last 48 hours?
 - If fever-reducing medication has been taken to reduce fever or symptoms associated with fever, do not report to work.
- In the past 14 days, have you been in close physical contact (face-to-face contact within 6 feet) with someone that is confirmed to be a case of COVID-19?
- In the past 14 days, have you been in close physical contact (face-to-face contact within 6 feet) with someone who is displaying flu-like symptoms or COVID-19 symptoms (see list in question 1)?

If a worker answers "yes" to any of the questions above, s/he should not report to work and contact an immediate supervisor.

On-Site Screening Questions

Although an individual may have already completed the at-home questionnaire, screeners should ask the following questions on site:

- 1. Are you experiencing shortness of breath, fever, or cough?
- Within the last 14 days, have you come in close contact with someone who has been diagnosed with COVID-19?
- Is there someone in your home who has been told they may have COVID-19 and is currently in isolation?
- 4. Have you traveled anywhere outside the 50 United States in the past 14 days?
- Have you been directed by a health care provider to quarantine or self-isolate? If so, when does/did your quarantine/self-isolation end?

A "yes" answer to any of these questions should be considered a failed screening.



Entrance Screening Flowchart

Did employee

pass all

questions?

SAFER

Deny Building

Access

e Actions For Employee Returns

At-Home Screening Questions

While still at home and before arriving on site, workers should complete a self-assessment by answering the following questions:

Do you have any of the following symptoms, or have had them within the past 14 days?
 Fever (100.4° F or higher)
 Cough, not from seasonal allergies
 Shortness of breath/Breathing difficulties

Entrance

The following provides recommen the workplace during the period in

Screening Preparatio

In order of highest prefere response team members,

Ensure the screeners are prope

Ensure you have the proper sup Temporal thermometers, it

Alcohol swabs or other m

Hypoallergenic gloves (nit Disposable gowns

Surgical masks for screeners and those who fail screenings

Antibacterial soap and hand sanitizer

Supplies to disinfect working surfaces

Be prepared to track failed screenings

Have a process in place to record the individual's name, date, and time of failed screening

Protocol for Screeners

Use plexiglass barrier, maintain 6 feet of distance and use PPE Disinfect screening area before changing screeners Wash hands hourly and after touching objects Handle bags of disposed supplies only while wearing PPE

Empty bags of disposed supplies after every shift

Yes

Is their

temperature

below 100.4F

(38C)?

On-Site Screening Questions

Is their

temperature

below 100.4F

(38C)?

Although an individual may have already completed the at-home questionnaire, screeners should ask the following questions on site:

Is their

temperature

below 100.4F

(38C)?

1. Are you experiencing shortness of breath, fever, or cough?

Yes

- Within the last 14 days, have you come in close contact with someone who has been diagnosed with COVID-19?
- Is there someone in your home who has been told they may have COVID-19 and is currently in isolation?
- 4. Have you traveled anywhere outside the 50 United States in the past 14 days?
- 5. Have you been directed by a health care provider to quarantine or self-isolate? If so, when does/did your quarantine/self-isolation end?

A "yes" answer to any of these questions should be considered a failed screening.



ducing medication within the

to-face contact within 6 feet)

to-face contact within 6 feet)

ot report to work and

mptoms (see list in question 1)?

ptoms associated with

Guest Speaker



Jason Wernex, CSP

Sr. Director Safety & Health

Ameren







Ameren's Health-Screening Process

Home Health Screening Process

- Home and Facility Health Screenings is one of many important precautions co-workers take to reduce the risk of spreading COVID-19. Others include:
 - Avoid crowds
 - 2. Wear face coverings
 - Social distance
 - Maintain good hygiene practices
- Home Health Screening co-workers conduct a home health-screening daily before leaving their residence.
 The process includes:
 - Answering all questions on the Home and Facility Screening Questionnaire
 - 2. Taking temperature
- Co-workers who answer yes to any symptom question while completing a self-assessment or have a fever of 100 degrees or higher, should not report to work and should contact their supervisor immediately
- Supervisors have additional information and instructions



COVID-19 Home Screening Questionnaire

1.	Do you have any of the following symptoms or had them within the past 14 days? Fever (100.0 F or higher) Cough – not from seasonal allergies Shortness of breath/breathing difficulties Sore throat – not from seasonal allergies Muscle and Body Aches – not from normal daily activities Diarrhea – non-food related Loss of taste or smell If you have any of the above symptoms or have had them within the past 14 days, do not report to work or deny entry. Contact your primary care physician. Also, no fever means without use of fever-reducing medication.	Yes Yes Yes Yes Yes Yes	No No No No No
2.	If answer "No" to all of the questions above, ask: Have you taken fever-reducing medication within the past 48 hours? If "yes", fever-reducing medication has been taken, ask the following: a. When did you take fever-reducing medication? b. For what reason was it taken? If to reduce fever or symptoms associated with fever, do not report to work or DENY entry. If taken for another reason, do not report to work/deny entry, temporarily and contact the Assessment Team.	Yes	N
3.	Contact the Assessment Fearit. In the past 14 days, have you been in close physical contact (face-to-face contact within 6 feet) with someone that is confirmed to be a case of COVID-19?	Yes	N
4.	In the past 14 days, have you been in close physical contact (face-to-face contact within six feet) with someone who is displaying flu-like symptoms or COVID-19 symptoms including fever (100.0 F or higher), cough, shortness of breath/difficulty breathing, sore throat, diarrhea, muscle and body aches or loss of taste or smell (outside of normal living activities and health issues, such as asthma, allergies, etc.).	Yes	No

Note: All personal information must be kept confidential. Screening forms for co-workers who are denied entry to the plant or facility should be retained in the co-worker's confidential file.

Facility Health Screening Process

- Facility Health Screening conducted once a co-worker arrives to an Ameren facility
 - Critical locations such as Energy Centers, Nuclear Facilities, dispatch Operations, etc., may require an additional health screening at the facility, even if co-workers have already completed a home screening
 - Required at all facilities for those co-workers who were unable to take their temperature at home
- Each screening station has instructions, face coverings, the health questionnaire, a touchless thermometer with directions for use, PPE, and disinfectant materials





Continuous Improvement



- Maintain Social Distancing at all times during the screening process.
- Verify ALL NO answers on the Screening Questionnaire. If you answer yes to any of the questions STOP and contact your supervisor or the SSS (xxx.xxx.xxxx) if your supervisor is unavailable.
- 3. Place hand carried items on the designated table.
- Remove head coverings and mask/face cover while proceeding through the scanner.
- 5. Proceed through the scanner at a normal pace.



within the light your work

SECRET AND ANALOGUE OF OUR PROPERTY OF THE PRO

arms STOP and verify the liftye.

If the scanner says remaining face is not covered and liftye.

Such monitor again.



If you receive a "High Temperature" a arm remain six feet from any co-worker and contact your supervision of the SSS h70.876 fred. If you supervisor is not available.

Maintain Social Distancing while exiting the screening room and proceed out of the CPF through the cafeteria.

Scanning Gates



Portable Scan



Lessons Learned

- Leverage medical professionals
- Legal/HR review requirements
- Supply Chain
 - Availability of products
 - Testing
 - Partnership
- Partnership with Facilities and Operations
- Co-worker education
- Special consideration for outage and high-peak working conditions
- Needed multiple versions to support the business including contractors





Save lives, from the workplace to anyplace.

The National Safety Council is America's leading nonprofit safety advocate. We focus on eliminating the leading causes of preventable injuries and deaths.

DONATE NOW

Welcome back, NSC! ▲ MyNSC Account ▼ **△** Logout

Safety Training ▼

Membership ▼

Work Safety ▼

Road Safety ▼

Home Safety ▼

Shop

Search...

Q

At Work / Safety Topics / Safe Actions for Employee Returns (SAFER)

SAFER Guides Employers as U.S. Ponders Reopening

SAFER: Safe Actions for Employee Returns is a multifaceted, comprehensive effort aimed at helping employers prioritize safety as they return employees to traditional work environments and schedules in a post-guarantine world.

At the center of SAFER is a task force - comprised of large and small Fortune 500 companies, nonprofits, legal experts, public health professionals, medical professionals and government agency representatives - that makes recommendations based on best practices and proven workplace safety strategies. The task force delivers resources, such as quidebooks and checklists, to equip employers with the tools they need to protect workers during this time of uncertainty.

NSC urged the Department of Labor to adopt the SAFER framework as part of its Opening America's Workplaces Again national online dialogue. Anyone interested in assisting in this effort can email safer@nsc.org.

Get more information about COVID-19.

National Safety Council



NEW: Organizational Vulnerability Assessment

Examine your organization's vulnerability to COVID-19 transmission and receive tailored recommendations.



SAFER Playbooks

General and industry-specific guidance to help align safety with business objectives.



Donate To The SAFER Initiative Safety doesn't stop in the face of a pandemic. Make a difference today.



Register For July 15 Webinar





Start Your NSC COVID-19 Organizational Vulnerability Assessment

Thank you for requesting the NSC COVID-19 Organizational Vulnerability Assessment. This tool will help you examine risk factors for COVID-19 transmission according to your type of operation and ability to control the associated risk factors.

The results will provide recommended actions to control your identified risks and assist you in creating an action plan to move forward in implementing additional safeguards.

Start the Assessment»

The assessment should take approximately 30-45 minutes to complete. You do not need to finish the entire assessment at one time.

Upon completion, you will receive:

- · An organizational vulnerability risk score of lower, moderate, high or very high
- A list of potential control measures you may still need to implement at your organization
- · A control implementation completion summary by risk factor

Your information will remain confidential. The only information shared will be unidentifiable aggregate results to better assist the nation's employers address pandemic-related issues.

Please visit the SAFER: Safe Actions for Employee Returns website for additional resources to keep your workplace safe.





Work Safety ▼ Road Safety ▼ Home Safety ▼

Engage ▼ Events

Shop

Search...





SAFER Solutions Directory

Providers offering products and services to help employers during the pandemic.



New: The SAFER Collection

Continually updated resource library to help employers return to traditional work settings.



Take Action

Quick-hit checklists, procedures and protocols to implement SAFER recommendations.



Sign Up For SAFER Resources

We will notify you as materials become available. Sign up today.



NEW: SAFER Poster Series

Purchase a set of four posters that will help your employees stay safe in the workplace.



Resources For NSC Members

Log in for member-exclusive COVID-19 tools: posters, safety talks, checklists, webinars.



SAFER Framework

Key areas around which corporate and public policy leaders are taking action.



NEW: Employee Surveys

Now is the time to listen. Choose one of three surveys to suit your organization's needs.



Health And Safety Materials

Tips sheets and presentations available to the public and created by NSC.



Federal Guidelines

Face covering, travel advisories, critical industry and general information for employers.



Employee Wellbeing

Address worker stress, mental health, substance use and more.

Also of Interest

- NSC Launches SAFER Nationwide Task Force to Ensure Employee Safety...
- · Make a Difference; Donate to the NSC SAFER Initiative
- · Safe Actions for Employee Returns: Playbooks



Back by Popular Demand

Planning a SAFER Return webinar workshop – July 15 at 11 am CT

Katherine Mendoza, NSC EHS manager, and Anthony Washburn, research associate for Campbell Institute and Work to Zero, walk through the *SAFER* framework and how to create a plan for a safe return to full operations.

Register and receive a FREE copy of the Return to the Workplace Playbook to help customize your own plan.

Free for NSC members, \$199 for non-members.

nsc.org/SAFER



THANK YOU!

Emily.Whitcomb@nsc.org

WWernex@ameren.com

nsc.org/SAFER

